

x

ECONOMISTS LTD.

## SW Brantford Attendance Boundary Review: Meeting #1

Brant Haldimand Norfolk Catholic District School Board March 27, 2023

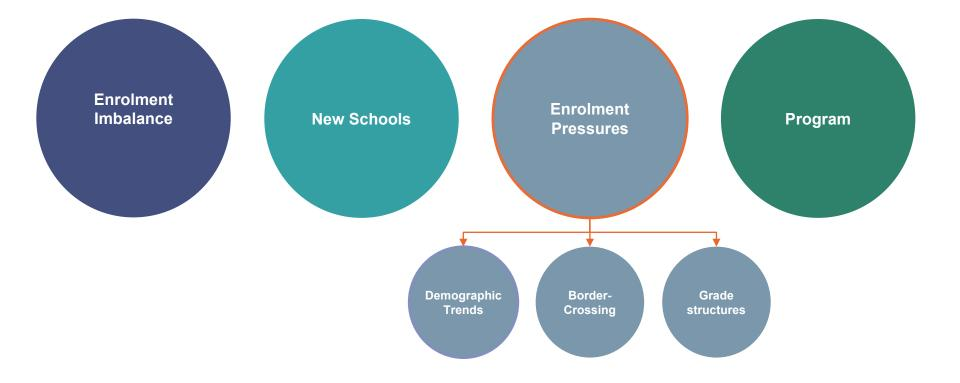
## **Committee Mandate**



- Work collaboratively to examine the initial boundary options generated by Senior Administration based on the projections and data.
- Provide detailed feedback on the initial options, request modifications or suggest additional options.
- Determine one or more preferred options to be presented for public consultation.
- Parent representatives speak on behalf of all students, regardless of school, program, or grade.

## Attendance Area Change Drivers





## SW Brantford Attendance Boundary Review: Why a Review? FOCUS: SCHOOL UTILIZATIONS & SCHOOL BOUNDARIES



- Schools (collectively) in the City of Brantford, especially in the Southwest, are operating with high utilizations and in many instances, enrolment is well above the permanent capacity of the school;
- St. Basil is operating at ~ 140% utilization of permanent capacity and requires several portables to accommodate enrolment and St. Gabriel is also operating over capacity. Enrolments at both schools are projected to continue to increase.
- 3 schools have been identified for this review St. Basil, St. Gabriel and St. Theresa.

## Possible Outcomes, Limitations and Considerations

## **Outcomes of the Attendance Area Review:**

Implement boundary adjustments to balance and improve school utilizations to make the best use of school board resources (spaces) and improve overall student outcomes by:

- Utilizing excess capacity in one facility to alleviate over capacity in another to better meet program needs for all students
- Creating opportunities to better serve all students
- Reduce the need for portable classrooms

## Limitations & Considerations:

School size, school location relative to existing and future students, travel time, walking distances, transportation, property size, Ministry of Education benchmarks and policies, and BHNCDSB policies and procedures.

Consideration should also be given to staffing requirements and space, parking etc. Transitional provisions and legacy agreements and associated impacts, should also be considered as part of any final scenarios and recommendations.

## **Current Situation**

### **Demographics – SW Brantford**



						2001-	2021
	2001	2006	2011	2016	2021	Absolute	%
Population Data	Census	Census	Census	Census	Census	Change	Change
Total Population	4,191	8,135	10,731	13,154	17,383	13,192	314.8%
Pre-School Population (0-3)	212	597	688	751	897	684	322.1%
Elementary School Population (4-13)	598	1,283	1,850	2,403	2,857	2,259	377.6%
Secondary School Population (14-18)	384	526	801	955	1,449	1,065	277.6%
Population Over 18 Years of Age	2,996	5,730	7,393	9,045	12,180	9,184	306.5%
						2001-2021	
	2001	2006	2011	2016	2021	Absolute	%
Dwelling Unit Data	Census	Census	Census	Census	Census	Change	Change
Total Occupied Dwellings:	1,442	2,696	3,401	4,059	5,331	3,889	269.6%
Total Population/Dwelling:	2.91	3.02	3.16	3.24	3.26	0.35	12.2%
Elementary Pop./Dwelling:	0.41	0.48	0.54	0.59	0.54	0.12	29.2%
Secondary Pop./Dwelling:	0.27	0.20	0.24	0.24	0.27	0.01	2.1%

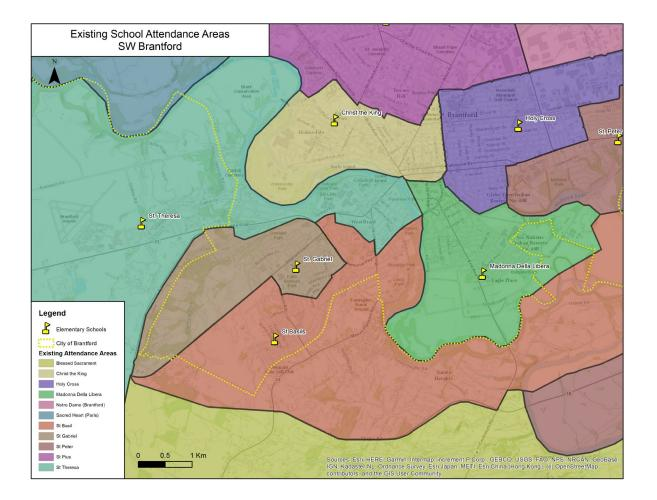
Source: Census DA SYA 2001-2021

## CURRENT SITUATION

#### Historical and Projected Enrolments and Utilizations

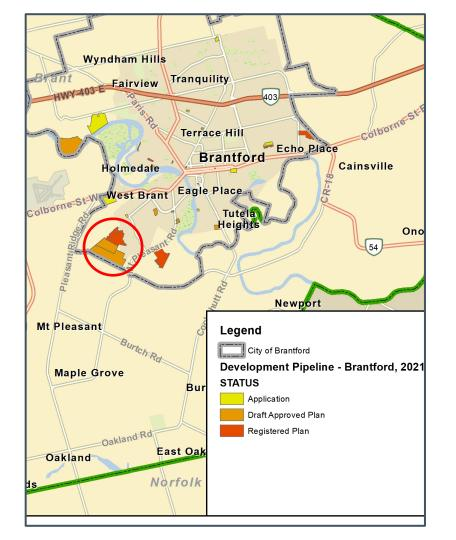
	On-The-		HISTO	RICAL	PROJECTED			
School Name	Ground	2011/	2016/	2020/	2021/	2022/	2026/	2031/
	Capacity	2012	2017	2021	2022	2023	2027	2032
St. Basil	484.0	248	419	547	562	657	852	1,191
St. Gabriel	389.0	445	440	412	392	398	411	544
St Theresa	210.0	152	173	167	176	189	185	175
TOTAL	1,083.0	845	1,032	1,126	1,130	1,244	1,447	1,910

	On-The-	HISTORICAL				PROJECTED		
School Name	Ground	2011/	2016/	2020/	2021/	2022/	2026/	2031/
	Capacity	2012	2017	2021	2022	2023	2027	2032
St. Basil	484.0	51%	87%	113%	116%	136%	176%	246%
St. Gabriel	389.0	114%	113%	106%	101%	102%	106%	140%
St Theresa	210.0	72%	82%	80%	84%	90%	88%	83%
TOTAL	1,083.0	78%	95%	104%	104%	115%	134%	176%



Map of Existing Attendance Boundaries





## City of Brantford

Anticipated Residential Growth Areas

## NEXT STEPS

- Committee members to complete short survey regarding the first committee meeting and initial perspectives on this review (online)
- Committee members can submit questions or comments to <u>swbrantford@bhncdsb.ca</u>
- Develop and present alternative attendance boundary scenarios for discussion at next Committee meeting: Wednesday April 5 @ 6:30PM
- Public meeting: April 17 @ 6:30PM
- Prepare and present final options to Trustees for approval on April 25 @ 7:00PM

# QUESTIONS/COMMENTS?